FS 10-RL / FE 10-RL

Through-beam laser sensor



PRODUCT HIGHLIGHTS

- Sub-miniature sensor for installation in the smallest of spaces
- Bright, precise laser light spot for optimum small-part detection and simple alignment
- High switching frequency for detection in even the fastest processes
- User-friendly operation via electronic Teach-in button or control line
- Robust, glass-fibre-reinforced plastic housings

Optical data		Functions		
Limit range	0 5 m	Indicator LED, green	Operating voltage indicator	
Operating range	0 4 m	Indicator LED, yellow	Switching output indicator	
Type of light	Laser, red, 655 nm	Sensitivity adjustment	Via Teach-in button and control input	
Light spot size Laser Class (IEC 60825-1)	See diagram	Teach-in modes	Mode 1: during running process Mode 2: during standing process	
		Adjustment possibilities (receiver)	N.O. / N.C. via Teach-in button and con- trol input; Button lock via control input	
		Default settings	Max. range and N.O.	
Electrical data		Mechanical data		
Operating voltage, +U _B	10 30 V DC ¹	Dimensions	21.1 x 14.6 x 8 mm	
No-load current, I _o	≤ 12 mA	Enclosure rating	IP 67 ²	
Output current, le	≤ 50 mA	Material, housing	PUR	
Protective circuits	Reverse-polarity protection, U _B / short-circuit protection (Q)	Material, front screen	PMMA	
		Type of connection	See selection table	
Protection Class	2	Ambient temperature: operation	-20 +50 °C ³	
Switching output, Q	PNP/NPN (see selection table)	Ambient temperature: storage	-20 +80 °C	
Output function	N.O./N.C.	Weight (plug device)	Approx. 6 g	
Switching frequency, f (ti/tp 1:1)	≤ 4000Hz	Weight (cable device)	Approx. 44 g	
Response time	125 µs	Weight (pigtail)	Approx. 20 g	
Control input, IN (receiver) (only 4-pin design)	$+U_{B} =$ Teach-in; $-U_{B} =$ button locked; Open = normal operation			
Control input, Test (transmitter)	+U _B = Test (transmitter off) -U _B / Open = normal operation			

 1 Max. 10 % ripple, within U $_{\rm B^{*}}\sim$ 50 Hz / 100 Hz $^{-2}$ With connected IP 67 plug $^{-3}$ UL: -20 ... +30 °C

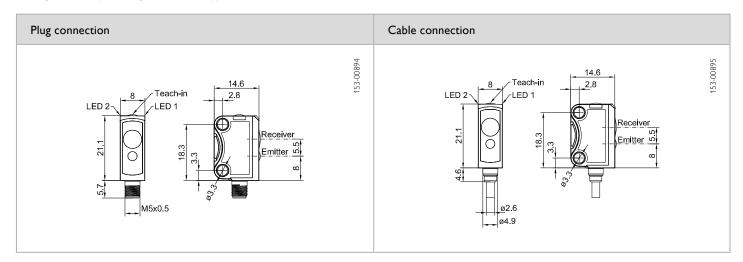
Operating range	Switching output	Type of connection	Part number	Design	Article number
1 4 m	PNP	Plug, M5x0.5, 4-pin	FE 10-RL-PS-E4	Receiver	602-71000
1 4 m	_	Plug, M5x0.5, 4-pin	FS 10-RL-E4	Transmitter	601-61000
1 4 m	NPN	Plug, M5×0.5, 4-pin	FE 10-RL-NS-E4	Receiver	602-71001
1 4 m	PNP	Cable, 2 m, 4-wire	FE 10-RL-PS-K4	Receiver	602-71002
1 4 m	_	Cable, 2 m, 4-wire	FS 10-RL-K4	Transmitter	601-61002
1 4 m	NPN	Cable, 2 m, 4-wire	FE 10-RL-NS-K4	Receiver	602-71003
1 4 m	PNP	Pigtail, 200 mm with M8 plug, 4-pin	FE 10-RL-PS-KM4	Receiver	602-71004
1 4 m	_	Pigtail, 200 mm with M8 plug, 4-pin	FS 10-RL-KM4	Transmitter	601-61004
1 4 m	NPN	Pigtail, 200 mm with M8 plug, 4-pin	FE 10-RL-NS-KM4	Receiver	602-71005
1 4 m	PNP	Pigtail, 200 mm with M8 plug, 3-pin	FE 10-RL-PS-KM3	Receiver	602-71006
1 4 m		Pigtail, 200 mm with M8 plug, 3-pin	FS 10-RL-KM3	Transmitter	601-61005




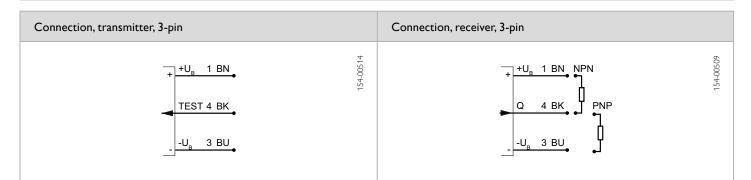
8

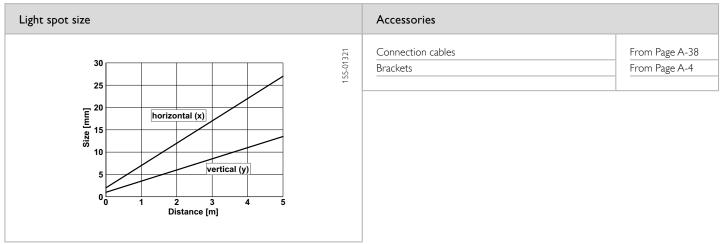
Operating range	Switching output	Type of connection	Part number	Design	Article number.
1 4 m	NPN	Pigtail, 200 mm with M8 plug, 3-pin	FE 10-RL-NS-KM3	Receiver	602-71008

Including dovetail clamp mounting MBD F 10 for all types









Version: 01/2019. Subject to changes; diagrams similar